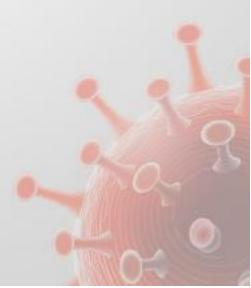




REPUBLIC OF TURKEY MINISTRY OF HEALTH

# COVID-19 Daily Situation Report 06/07/2020 Turkey



07/07/2020

## Summary of 06/07/2020

- Compared to the previous day, the number of new COVID-19 cases and the number of new hospitalizations decreased (respectively -5,7% and -2,8%). The number of new COVID-19 tests increased (16,0%).
- Considering the percentage changes of cases by NUTS-1, the highest decrease was in the Northeastern Anatolia Region (-54,5%), the highest increase was in Western Marmara compared to the previous day. When analyzed in terms of the number of cases, this difference was only 6 cases.
- The number of new COVID-19 cases per 1.000.000 population was 17 for women and 19 for men among the 25-49 age group.

Indicator	06/07/2020	Difference Between Previous Day	Change from Previous Day, (%)	
Number of New Tests	54.240	7.491	16,0	
Number of New Cases	1.095	-66	-5,7	
Number of New Hospitalizations	706	-20	-2,8	
Number of New Intubated Patient	58	9	18,4	
Number of New Hospital Discharges	886	-110	-11,0	

#### Table 1: Summary Table of COVID-19, Turkey

NUTS-1	Number of New Cases	Difference Between Previous Day	Change from Previous Day, (%)
Istanbul	272	-39	-12,5
Western Marmara	12	6	100,0
Aegean	61	-25	-29,1
Eastern Marmara	78	-27	-25,7
Western Anatolia	240	108	81,8
Mediterranean	69	12	21,1
Central Anatolia	28	1	3,7
Western Blacksea	29	9	45,0
Eastern Blacksea	11	3	37,5
Northeastern Anatolia	10	-12	-54,5
Mideastern Anatolia	35	-2	-5,4
Southeastern Anatolia	250	-100	-28,6
Turkey	1.095	-66	-5,7

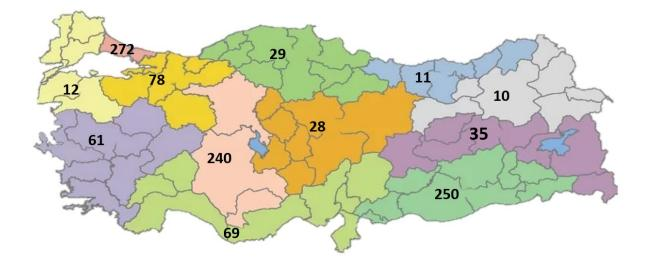
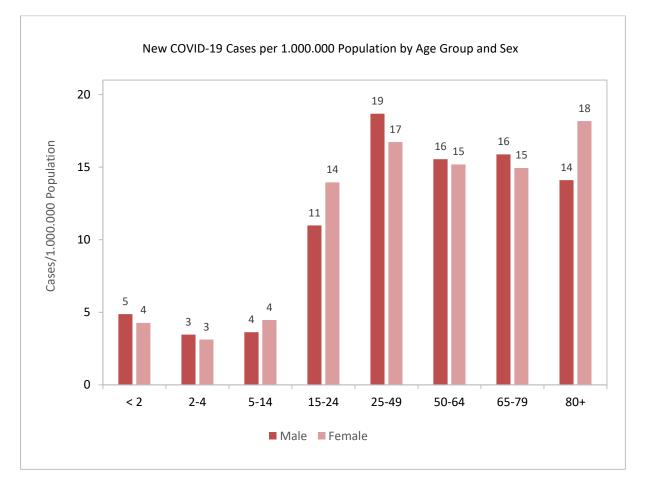


Figure 1: Number of New COVID-19 Cases by NUTS-1, Turkey

## Table 3: Number of New COVID-19 Cases by Age Group and Sex, Turkey

	Age Group							
	< 2	2-4	5-14	15-24	25-49	50-64	65-79	80+
Male	6	7	24	73	291	98	44	8
Female	5	6	28	88	255	96	49	17
Total	11	13	52	161	546	194	93	25





	New Hospitalizations		New Hospital Discharges		
NUTS-1	Number	Change from Previous Day, (%)	Number	Change from Previous Day, (%)	
Istanbul	91	24,7	150	63,0	
Western Marmara	5	-16,7	9	-25,0	
Aegean	56	-1,8	90	-23,7	
Eastern Marmara	99	7,6	93	38,8	
Western Anatolia	131	33,7	143	-37,6	
Mediterranean	51	-17,7	68	-5,6	
Central Anatolia	35	84,2	27	170,0	
Western Blacksea	19	-5,0	28	-30,0	
Eastern Blacksea	9	-25,0	7	600,0	
Northeastern Anatolia	14	-54,8	18	-58,1	
Mideastern Anatolia	20	-31,0	44	-4,3	
Southeastern Anatolia	176	-22,5	209	-21,4	
Turkey	706	-2,8	886	-11,0	

#### Table 4: Indicators of COVID-19 Related with Hospital Care by NUTS-1, Turkey

# Notes:

- All COVID-19 cases are laboratory confirmed.
- Data in the Daily Situation Report includes the period between 00:00 and 23:59.
- Percentage change is an indicator that represents the degree of change over the previous day. The calculation is as follows:

 $Percent \ change = \frac{(New \ value - Old \ value)}{Old \ value} * 100$