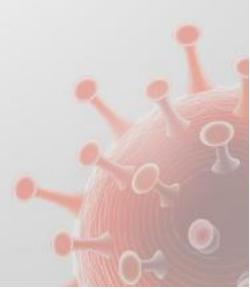




REPUBLIC OF TURKEY MINISTRY OF HEALTH

# COVID-19 Daily Situation Report 03/09/2020 Turkey



04/09/2020

### Summary of 03/09/2020

- Compared to the previous day, the number of new intubated patients decreased (-6,5%), and the number of COVID-19 tests increased (2,0%).
- Considering the percentage of changes in the patients by NUTS-1, the highest decrease was in the Southeastern Anatolia Region (-16,1%), the highest increase was in the Western Blacksea compared to the previous day. When analyzed in terms of the number of patients, this difference was 25 patients.
- The number of new COVID-19 patients per 1.000.000 population was 25,6 for women and 27,5 for men among the 25-49 age group.
- Mideastern Anatolia Region has the highest decrease in the number of new hospitalizations (-30,6%).

Indicator	03/09/2020	Difference Between Previous Day	Change from Previous Day, (%)	
Number of Tests	109.926	2.110	2,0	
Number of New Patients	1.641	44	2,8	
Number of New Hospitalizations	588	15	2,6	
Number of New Intubated Patients	87	-6	-6,5	
Number of New Hospital Discharges	433	-50	-10,4	

## Table 1: Summary Table of COVID-19, Turkey

NUTS-1	Number of New Patients	Difference Between Previous Day	Change from Previous Day, (%)
Istanbul	193	8	4,3
Western Marmara	14	0	0,0
Aegean	101	17	20,2
Eastern Marmara	99	-5	-4,8
Western Anatolia	392	39	11,0
Mediterranean	123	-11	-8,2
Central Anatolia	216	-8	-3,6
Western Blacksea	116	25	27,5
Eastern Blacksea	42	-3	-6,7
Northeastern Anatolia	80	14	21,2
Mideastern Anatolia	130	-6	-4,4
Southeastern Anatolia	135	-26	-16,1
Turkey	1.641	44	2,8

## **Table 2:** Number of New COVID-19 Patients and Change from Previous Day by NUTS-1, Turkey

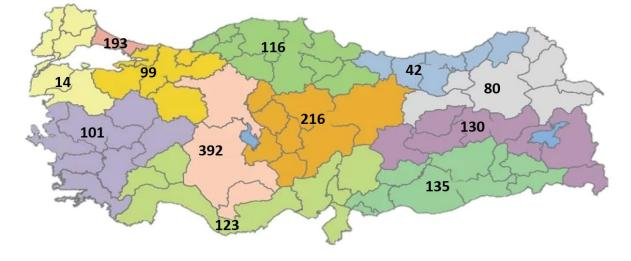


Figure 1: Number of New COVID-19 Patients by NUTS-1, Turkey

## Table 3: Number of New COVID-19 Patients by Age Group and Sex, Turkey

	Age Group							
	< 2	2-4	5-14	15-24	25-49	50-64	65-79	80+
Male	4	6	26	110	428	150	75	15
Female	3	6	27	129	390	167	84	21
Total	7	12	53	239	818	317	159	36

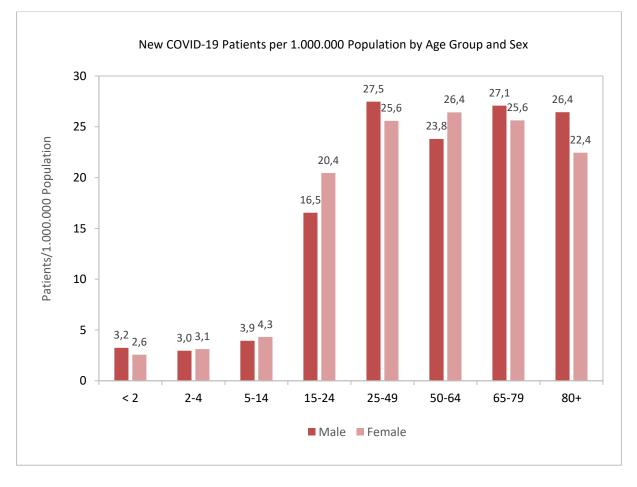


Figure 2: New COVID-19 Patients per 1.000.000 Population by Age Group and Sex, Turkey

NUTS-1 —	New Hospitalizations		New Hospital Discharges		
	Number	Change from Previous Day, (%)	Number	Change from Previous Day, (%)	
Istanbul	64	23,1	29	-6,5	
Western Marmara	11	57,1	6	0,0	
Aegean	41	10,8	20	-9,1	
Eastern Marmara	41	0,0	28	0,0	
Western Anatolia	108	-11,5	77	-7,2	
Mediterranean	56	12,0	35	-14,6	
Central Anatolia	68	-2,9	55	-3,5	
Western Blacksea	44	29,4	21	-12,5	
Eastern Blacksea	20	42,9	15	-11,8	
Northeastern Anatolia	33	10,0	27	-32,5	
Mideastern Anatolia	25	-30,6	30	-11,8	
Southeastern Anatolia	77	-3,8	90	-10,0	
Turkey	588	2,6	433	-10,4	

#### Table 4: Indicators of COVID-19 Related with Hospital Care by NUTS-1, Turkey

## Notes:

- All COVID-19 patients are laboratory confirmed.
- Data in the Daily Situation Report includes the period between 00:00 and 23:59.
- As of the first COVID-19 patients in Turkey were notified on 11 March 2020, patients more than once hospitalized, intubated and discharged from hospital are included only once in the calculation of indicators.
- Percentage change is an indicator that represents the degree of change over the previous day.
   The calculation is as follows:

 $Percent \ change = \frac{(New \ value - Old \ value)}{Old \ value} * 100$ 

• Hospital discharge includes recovery, death, self-healing, and referral.