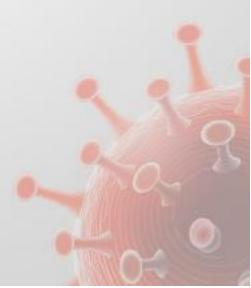




REPUBLIC OF TURKEY MINISTRY OF HEALTH

COVID-19 Daily Situation Report 14/09/2020 Turkey



15/09/2020

Summary of 14/09/2020

- Compared to the previous day, the number of COVID-19 tests increased (17,8%).
- Considering the percentage of changes in the new patients by NUTS-1, the highest decrease was in the Western Marmara Region (-28,6%), the highest increase was in the Eastern Blacksea Region compared to the previous day. When analyzed in terms of the number of patients, this difference was 13 patients.
- The number of new COVID-19 patients per 1.000.000 population was 22,4 for women and 33,5 for men among the 80 aged and over.
- Western Marmara Region has the highest decrease in the number of new hospitalizations (-22,2%). Also, the Western Marmara Region has the highest increase in the number of new hospital discharges compared to the previous day (75,0%).

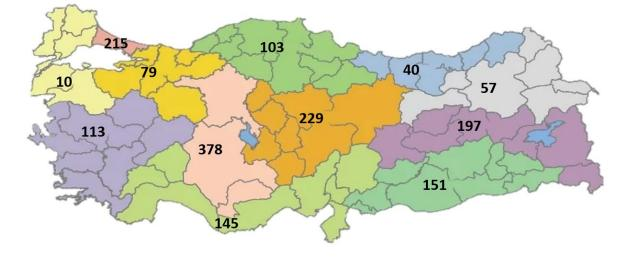
Indicator	14/09/2020	Difference Between Previous Day	Change from Previous Day, (%)	
Number of Tests	112.906	17.027	17,8	
Number of New Patients	1.717	191	12,5	
Number of New Hospitalizations	627	32	5,4	
Number of New Intubated Patients	93	16	20,8	
Number of New Hospital Discharges	446	-16	-3,5	

Table 1: Summary Table of COVID-19, Turkey

Turkey

NUTS-1	Number of New Patients	Difference Between Previous Day	Change from Previous Day, (%)
Istanbul	215	46	27,2
Western Marmara	10	-4	-28,6
Aegean	113	19	20,2
Eastern Marmara	79	-6	-7,1
Western Anatolia	378	19	5,3
Mediterranean	145	12	9,0
Central Anatolia	229	15	7,0
Western Blacksea	103	4	4,0
Eastern Blacksea	40	13	48,1
Northeastern Anatolia	57	0	0,0
Mideastern Anatolia	197	43	27,9
Southeastern Anatolia	151	30	24,8

Table 2: Number of New COVID-19 Patients and Change from Previous Day by NUTS-1, Turkey



191

12,5

Figure 1: Number of New COVID-19 Patients by NUTS-1, Turkey

1.717

Table 3: Number of New COVID-19 Patients by Age Group and Sex, Turkey

	Age Group							
	< 2	2-4	5-14	15-24	25-49	50-64	65-79	80+
Male	4	5	24	115	455	174	77	19
Female	3	5	26	125	406	171	87	21
Total	7	10	50	240	861	345	164	40

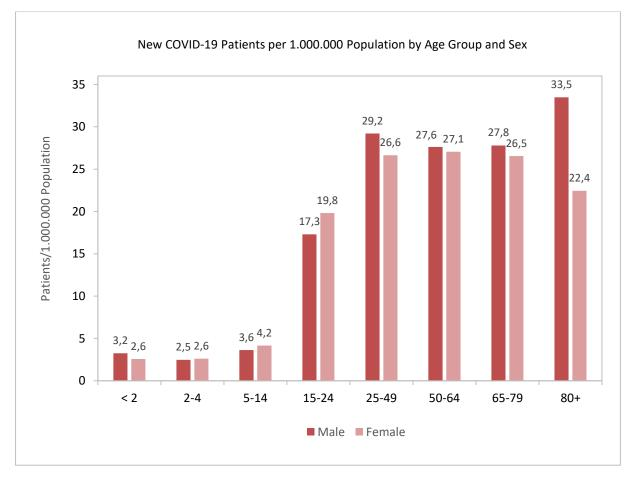


Figure 2: New COVID-19 Patients per 1.000.000 Population by Age Group and Sex, Turkey

NUTS-1	New Hos	spitalizations	New Hospital Discharges		
	Number	Change from Previous Day, (%)	Number	Change from Previous Day, (%)	
Istanbul	59	-4,8	41	24,2	
Western Marmara	7	-22,2	7	75,0	
Aegean	40	-2,4	38	-2,6	
Eastern Marmara	44	-4,3	26	-25,7	
Western Anatolia	115	4,5	78	0,0	
Mediterranean	78	6,8	38	-2,6	
Central Anatolia	81	0,0	52	0,0	
Western Blacksea	48	41,2	32	10,3	
Eastern Blacksea	12	33,3	11	-8,3	
Northeastern Anatolia	27	3,8	21	0,0	
Mideastern Anatolia	45	28,6	27	8,0	
Southeastern Anatolia	71	2,9	75	-21,1	
Turkey	627	5,4	446	-3,5	

Table 4: Indicators of COVID-19 Related with Hospital Care by NUTS-1, Turkey

Notes:

- All COVID-19 patients are laboratory confirmed.
- Data in the Daily Situation Report includes the period between 00:00 and 23:59.
- As of the first COVID-19 patients in Turkey were notified on 11 March 2020, patients more than once hospitalized, intubated and discharged from hospital are included only once in the calculation of indicators.
- Percentage change is an indicator that represents the degree of change over the previous day.
 The calculation is as follows:

 $Percent \ change = \frac{(New \ value - Old \ value)}{Old \ value} * 100$

• Hospital discharge includes recovery, death, self-healing, and referral.